


Where comfont & style meet outdoor living

At Innova, we pride ourselves on developing products that meet the highest quality and safety standards while at the same time keeping our eyes on the latest architectural trends to ensure that our products bring added function and form to your space.



ELECTRIC DUAL QUARTZ ELEMENT HEATER



4000W



5000W



6000W

Specifications			
Model	4000W	5000W	6000W
SKU Code	EF40208, EF40240, EF40277, EF40480	EF50208, EF50240, EF50277, EF50480	EF60208, EF60240, EF60277, EF60480
Volts	208, 240, 277, 480	208, 240, 277, 480	208, 240, 277, 480
Total Amps	8.3, 14.4, 16.7, 19.2	10.4, 18.1, 20.8, 24.1	12.5, 21.7, 25.0, 28.8
Decor Plate Options	Available (Separate SKU)	Available (Separate SKU)	Available (Separate SKU)
Mounting Options	Wall/Ceiling/Flush	Wall/Ceiling/Flush	Wall/Ceiling/Flush
Mounting Height	8'-12'	8'-12'	8'-12'
Mounting Angle	30°/45°/60°	30°/45°/60°	30°/45°/60°
Heating Coverage Area	8'x10'	9'x10'	11'x11'
Dimensions (W"xD"xH")	39.37"x 8.17" x 9.35"	39.37"x 8.17" x 9.35"	61.26"x 8.17" x 9.35"
Weight (lbs.)	14 lbs.	14 lbs.	21 lbs.
Warranty	3 Year Warranty	3 Year Warranty	3 Year Warranty

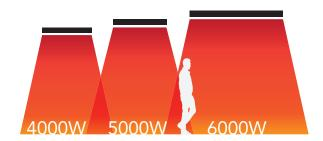


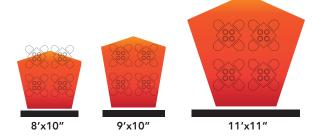


E 905.695.2056



HEAT COVERAGE AREAS





ELECTRIC DUAL QUARTZ ELEMENT HEATER

Why choose infrared

Unlike other supplemental heating appliances, infrared heaters do not heat the air and instead emit a clean, safe wavelength of light that only warms the objects the wavelength touches.

Keep your space clean and green

Infrared heaters are more energy-efficient than other space heaters. They use 100 percent of the heat they produce, which creates almost no loss in heat transfer to zone heat at a low cost

Control in style

Easily control all Innova heaters with this stacked switch, featuring high/low and on/off settings. Featuring a stainless steel cover and single or double gang box that allows it to be installed in-wall.



DIMENSIONS

